

50+ Years of Innovation in Gas Chromatography

1970s

Fused Silica Capillary Column

Provides increased precision and sensitivity, and dramatically improves ability to separate similar compounds

- Increased the number of pesticides that can be detected in food
- Allows regulation and enforcement of environmental pollutants that could not be found previously
- Allows analysis of fuels for extreme toxic chemicals, avoiding environmental contamination after combustion



1980s

Electronic Pneumatic Control

Provides precise carrier gas pressure control, increasing the precision and accuracy of compound retention times making it easier to identify and quantify

- Increased reliability of retention times allows for comparison between reference samples and unknown harmful mixtures
- Consistent retention times allows for quality control of food production
- Reliable results for high boiling point compounds

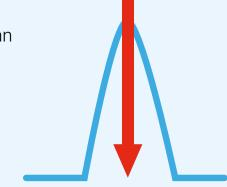


1990s

Retention Time Locking

Delivers the same retention time for the same method day to day, column to column, instrument to instrument, regardless of detection system

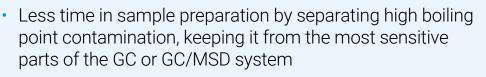
- Decreased training time and ensured quality control across the laboratory or multiple laboratory sites
- Specific and unchanging retention times allows mass spec libraries of different compounds with the same mass pattern to be different
- Creates very narrow isolation windows for triple quads, which provides the best low level sensitivity and precision



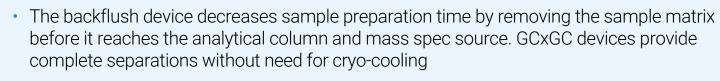
2000s

Capillary Flow Technology

Precisely delivers carrier flow and splits with an oven mountable, low thermal mass device. Set up as flow splitters, backflush, Dean's switch, GCxGC, and purged union, these devices provide the ability to separate challenging samples in a single system



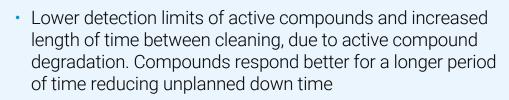






Inert Flow Path

Completely inert flow path (IFP) from inlet to detector, eliminating potential compound degradation anywhere the compound may reside



- IFP eliminates the chance that extremely active compounds (i.e. pesticides) will breakdown to other compounds on a clean system
- IFP increases the detectability of highly active compounds such as sulfur (analyzed for in fuel production) for a longer period of time



2020s

A World Class GC Portfolio

With the launch of the Intuvo 9000 system in 2016, the Agilent 8860 and 8890 systems in 2019, and the 8850 in 2024 Agilent is transforming the way the GC lab operates. New levels of intelligence, performance, reliability, and cost effectiveness, continue Agilent's industry-leading legacy.

Intuvo 9000

- Direct Heating: Through-put is improved. Unlike conventional GC systems, Intuvo uses direct conductive heating to temperature program the entire flow path and analytical column. Direct heating uses less power, is smaller, and can be heated and cooled much faster
- Click-and-Run Connections: Unplanned downtime and associated business disruption is eliminated. Ferrules are eliminated and advanced direct face seal connections are made with an audible and tactile 'click' instead
 Guard Chip and Trim-free Column: Trimming is eliminated
- and productivity is improved while reducing the skill set necessary to operate a GC system. Intuvo has a simple, disposable Guard Chip which traps unwanted material. The new trim-free planar column can be installed faster and more reliably than conventional columns

Agilent 8860 and 8890

- Onboard dual core processors and embedded sensors enable a smart connected GC, which is more self-aware and able to perform self-diagnosis to help pre-empt failures, all to reduce unplanned downtime and increase productivity
- Glass capacitive touchscreen interface provides responsiveness like a phone or tablet. With the 8890 touchscreen, a wide range of functionality is available including editing of methods and sequences and performing maintenance routines. The 8860 touch-screen standard functionality includes screens for configuration, set points and signal plot to show that the run is going as planned
- Unique 6th generation microchannel-based electronic pneumatic control (EPC) architecture, provides a significant improvement in reliability and longevity against gas contaminants such as particulates, water and oils over previous generation Agilent GC designs

Agilent 8850

- Integrated instrument intelligence enhances uptime, while remote connectivity features facilitate regular maintenance and troubleshooting, ensuring uninterrupted workflow capacity
- Small footprint half the size of the Agilent 8890 GC maximizes space utilization and operational redundancy
- Additionally, heating and cool-down times are shorter, increasing lab throughput
- Exceptional 30% lower power consumption reduces energy costs







